
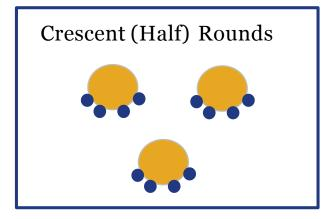


Meeting Room Set-up Styles

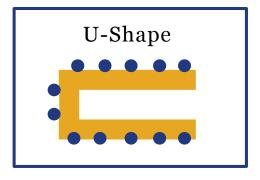


Theatre: rows of chairs (no tables) arranged with all participants facing towards the front of the room




Crescent (Half) Rounds: seating around half of the table so all participants are facing the front with no person's back to the presenter


*ideal for groups that include meal service in the same room



U-Shape: tables are arranged in a large U with open space in the middle. Participants are seated around the outside facing the centre of the U

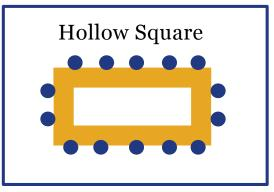


Classroom: rows of tables arranged with all participants facing towards the front of the room



Banquet Rounds: round tables arranged throughout the room. Participants are seated around the entire perimeter of each table


*ideal for groups that include meal service in the same room



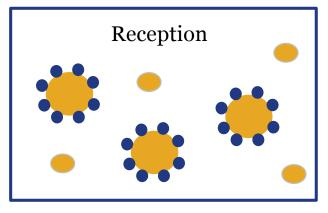
Hollow Square: tables are arranged in a square with chairs along the outside facing an empty centre



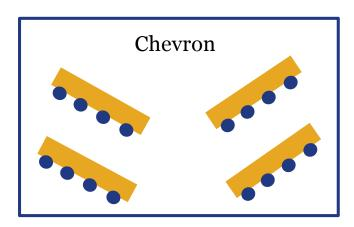
Meeting Room Set-up Styles



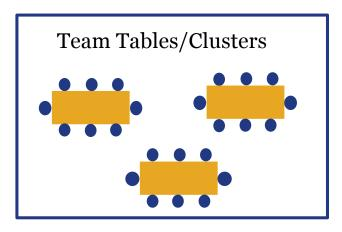
Conference: tables arranged together to create a single large table



Reception: a combination of round tables and smaller cocktail tables neatly arranged throughout the room

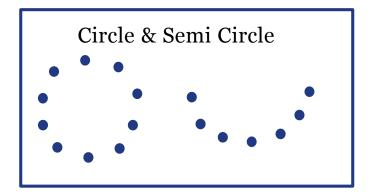


Chevron: rows of tables (and/or chairs) arranged in a V shape and separated by a centre aisle.



Team Tables/Clusters: several conference style set-ups scattered throughout the room

*appropriate for small work groups that need to meet in the same room at the same time



Semi-Circle (or complete Circle): a variant of the U-Shape, but without tables

*ideal for small to medium groups with a discussion or teaching format, where little or no writing is required and participation is encouraged

Contact us:

Call Jacky Walker: 07815 429073

Email: events@sunninghill.dorset.sch.uk

© Sunninghill Prep School